




Greenhouse application - OHIO USA

AVAILABLE FROM:



CORRUGATED POLYCARBONATE SHEETS



The tollerance are in mm. For any other specific request, please contact EMP SA Sales Department.

All information, direction or advice given by EMP SA as to the performance characteristics, application design or use of its materials is given in good faith and to the best of it's knowledge. However as EMP SA has no control over the use to which others put its materials, it does not accept any liability there from in connection with any services rendered by it or for the design characteristics or performance of the material either towards any purchaser or use thereof or towards any third party. Each user of the materials should make his own tests to determine the materials suitability for his use. Standard tolerance on weight ±5%. Standard tolerance on thickness ±0.1mm on average value. EMP SA reserves the right to change any of the data stated in this brochure at all time and without any previous annoncement. This brochure has been translated in good faith from the Italian original. EMP SA will not take any responsibility for any errors or problems of interpretation of the translated text.

COMPANY Tel. +41
WITH QUALITY SYSTEM

CERTIFIED BY DNV

= ISO 9001:2000 ==

EMP Estrusione Materiali Plastici SA Via Lische 11/13 - 6855 STABIO - SWITZERLAND Tel. +41 91 6417272 - Fax +41 91 6417295 www.macrolux-emp.com empdigital@macrolux-emp.com

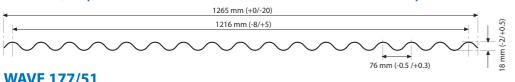








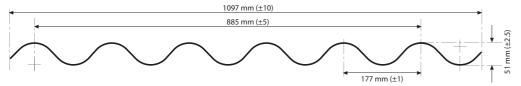
▼ WAVE 76/18 (available also in versions ROOFTEC and BRITELITE)





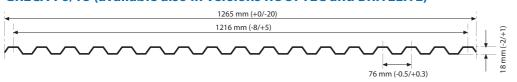
THICKNESS mm	WEIGHT kg/sqm
0.8	1.10
1.0	1.35
1.1	1.50

► WAVE 177/51



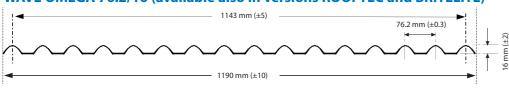
,	1.0	1.45
	1.2	1.70
	1.4	2.00

▼ GRECA 76/18 (available also in versions ROOFTEC and BRITELITE)



0.8	1.20
1.0	1.45
1.1	1.60

▼ WAVE OMEGA 76.2/16 (available also in versions ROOFTEC and BRITELITE)



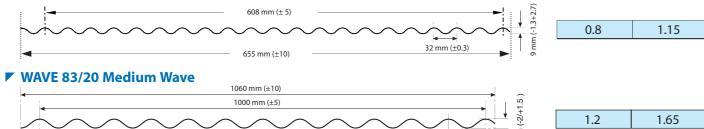
0.8	1.10
1.0	1.40

TAYLOR MADE PROFILES (all brand-names belong to the metal corrugation producers)

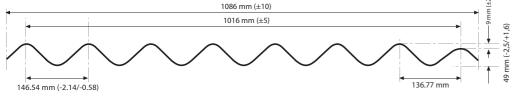
▼ GRECA 250/40

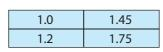


▼ WAVE 32/9 Mini Wave




▼ WAVE 147/49 "Eternit B6"





▼ GRECA 333/38 "Metecno"



1.0	1.50
1.2	1.80

PRODUCTION RANGE **▼** GRECA 193/32 "Ondulit" WEIGHT 772 mm (±5) 5,0 mm (±2) 1.45 1.0 1.2 1.75 193 mm (-1,2/+1,3) GRECA 333/42 "Remco" 1040 mm (±8) 1000 mm (±5) 1.0 1.45 333 mm (-1,3/+2) ▼ GRECA 333/45 "Nervesco" 1050 mm (±15) 1000 mm (±5) 1.0 1.45 1.2 1.70 **▼ GRECA 200/42 MT42** 1050 mm (±10) 1.45 1.2 1.75 **▼** GRECA 262.5/32 "Teczone 32" 1050 mm (±5) 0.8 1.10 1.0 1.35 **▼** GRECA 200/32 MT 32 1.0 1.40 1.65 200 mm (±1) 1081 mm (±10) GRECA 205.5/35.4 "Kloeckner" 1027,5 mm (± 6) 1.0 1.45 1.2 1.70 1100 mm (+10) **GRECA 304.8/31.8 MB12** 0.8 1.10 304.8 mm (+2) 965.2 mm (±10) **▼** GRECA 228.6/19.05 MB9 228.6 mm (±1.25) 8.0 1.10

Rooflite corrugated polycarbonate sheets